


Block 3



Cut:

- (8) 2" white squares
- (8) 2" red squares

Block Assembly:

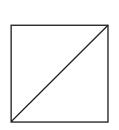
Draw a diagonal line on the back of the white 2" squares.

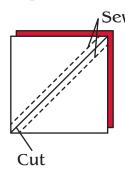
Layer, right sides together, a red and white 2" square.

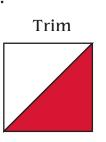
Sew a 1/4" on both sides of the drawn line. Cut apart on the drawn line.

Press and trim to 1½" square.

Make 16 half square triangles.







Assembly Diagram

