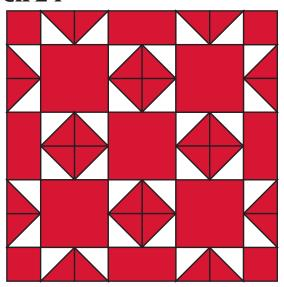


Block 24



Cut:

- $(16) 1\frac{1}{2}$ " white squares
- (4) 1" red squares
- $(16) 1\frac{1}{2}$ " red squares
- (4) $1\frac{1}{2}$ " x 1" red rectangles
- (5) $1\frac{1}{2}$ " red squares

Block Assembly:

Draw a diagonal line on the back of the white $1\frac{1}{2}$ " squares.

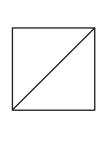
Layer, right sides together, a red and white 1½" square.

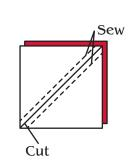
Sew a $\frac{1}{4}$ on both sides of the drawn line.

Cut apart on the drawn line.

Press and trim to 1" square.

Make 32 half square triangles.







Assembly Diagram

