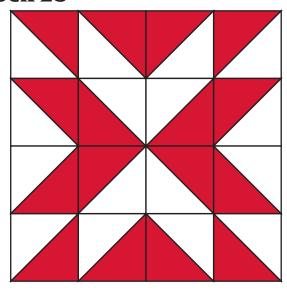


Block 23



Cut:

- (8) 2" white squares
- (8) 2" red squares

Block Assembly:

Draw a diagonal line on the back of the white 2" squares.

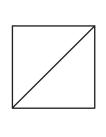
Layer, right sides together, a red and white 2" square.

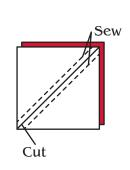
Sew a $\frac{1}{4}$ on both sides of the drawn line.

Cut apart on the drawn line.

Press and trim to 1½" square.

Make 16 half square triangles.







Assembly Diagram

