


## Block 21



## Cut:

- (6) 2" white squares
- $(1) 1\frac{1}{2}$ " white square
- (6) 2" red squares
- $(2) 2\frac{1}{2}$ " x 1" red rectangles
- (2)  $1\frac{1}{2}$ " x 1" red rectangles

## **Block Assembly:**

Draw a diagonal line on the back of the white 2" squares.

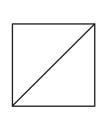
Layer, right sides together, a red and white 2" square.

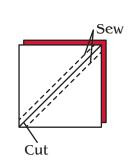
Sew a  $\frac{1}{4}$ " on both sides of the drawn line.


Cut apart on the drawn line.

Press and trim to  $1\frac{1}{2}$ " square.

Make 12 half square triangles.







## **Assembly Diagram**

