


Block 20

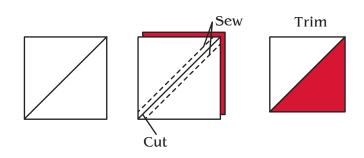


Cut:

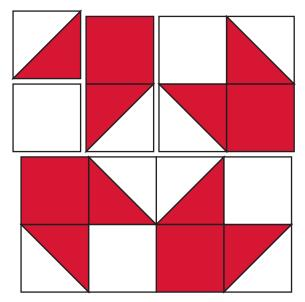
- (4) 2" white squares
- (4) $1\frac{1}{2}$ " white squares
- (4) 2" red squares
- (4) $1\frac{1}{2}$ " red squares

Block Assembly:

Draw a diagonal line on the back of the white 2" squares.
Layer, right sides together, a red and white 2" square.
Sew a ¼" on both sides of the drawn line.
Cut apart on the drawn line.
Press and trim to 1½" square.
Make 8 half square triangles.



Assembly Diagram



Ar

American Quilter's Society