


## Block 19



## Cut:

- $(4) 1\frac{1}{2}$ " white squares
- (4) 2" white squares
- $(4) 1 \frac{1}{2}$ " red squares
- (4) 2" red squares

## **Block Assembly:**

Draw a diagonal line on the back of the white 2" squares.

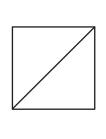
Layer, right sides together, a red and white 2" square.

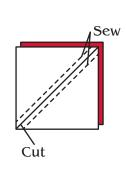
Sew a  $\frac{1}{4}$  on both sides of the drawn line.

Cut apart on the drawn line.

Press and trim to  $1\frac{1}{2}$ " square.

Make 8 half square triangles.







## **Assembly Diagram**

