


Block 17



Cut:

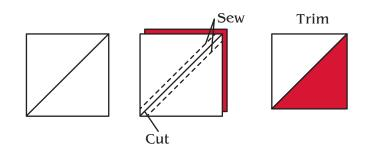
- (4) $1\frac{1}{2}$ " white squares
- (2) 2" white squares
- (4) $2\frac{1}{2}$ " x $1\frac{1}{2}$ " red rectangles
- (2) 2" red squares

Block Assembly:

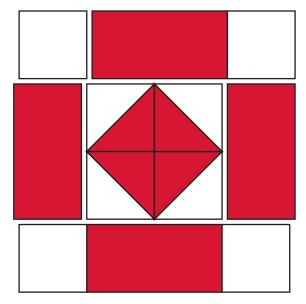
Draw a diagonal line on the back of the white 2" squares. Layer, right sides together, a red and white 2" square.

Sew a $\frac{1}{4}$ " on both sides of the drawn line.

- Cut apart on the drawn line.
- Press and trim to $1\frac{1}{2}$ " square.
- Make 4 half square triangles.



Assembly Diagram



Am

American Quilter's Society