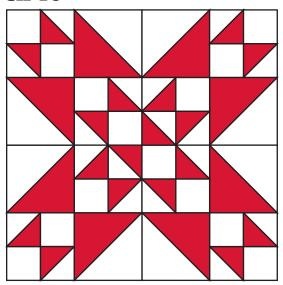


Block 10



Cut:

- (14) 1" white squares
- (9) $1\frac{1}{2}$ " white squares
- (4) 2" white squares
- $(9) 1 \frac{1}{2}$ " red squares
- (4) 2" red squares

Block Assembly:

Draw a diagonal line on the back of the white 1 ½" squares.

Layer, right sides together, a red and white $1\frac{1}{2}$ " square.

Sew a 1/4" on both sides of the drawn line.


Cut apart on the drawn line.

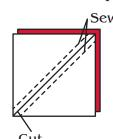
Press and trim to 1" square.

Make 18 half square triangles.

Repeat with the 2" red and white squares to make 8 half square triangles.

Press and trim to 1½" square.







Assembly Diagram

